Stream: Internet Engineering Task Force (IETF)

RFC: 9232

Category: Informational Published: May 2022 ISSN: 2070-1721

Authors: H. Song F. Qin P. Martinez-Julia L. Ciavaglia

Futurewei China Mobile NICT Rakuten Mobile

A. Wang China Telecom

# **RFC 9232**

# **Network Telemetry Framework**

# **Abstract**

Network telemetry is a technology for gaining network insight and facilitating efficient and automated network management. It encompasses various techniques for remote data generation, collection, correlation, and consumption. This document describes an architectural framework for network telemetry, motivated by challenges that are encountered as part of the operation of networks and by the requirements that ensue. This document clarifies the terminology and classifies the modules and components of a network telemetry system from different perspectives. The framework and taxonomy help to set a common ground for the collection of related work and provide guidance for related technique and standard developments.

## Status of This Memo

This document is not an Internet Standards Track specification; it is published for informational purposes.

This document is a product of the Internet Engineering Task Force (IETF). It represents the consensus of the IETF community. It has received public review and has been approved for publication by the Internet Engineering Steering Group (IESG). Not all documents approved by the IESG are candidates for any level of Internet Standard; see Section 2 of RFC 7841.

Information about the current status of this document, any errata, and how to provide feedback on it may be obtained at https://www.rfc-editor.org/info/rfc9232.

# **Copyright Notice**

Copyright (c) 2022 IETF Trust and the persons identified as the document authors. All rights reserved.

This document is subject to BCP 78 and the IETF Trust's Legal Provisions Relating to IETF Documents (https://trustee.ietf.org/license-info) in effect on the date of publication of this document. Please review these documents carefully, as they describe your rights and restrictions with respect to this document. Code Components extracted from this document must include Revised BSD License text as described in Section 4.e of the Trust Legal Provisions and are provided without warranty as described in the Revised BSD License.

#### Table of Contents

- 1. Introduction
  - 1.1. Applicability Statement
  - 1.2. Glossary
- 2. Background
  - 2.1. Telemetry Data Coverage
  - 2.2. Use Cases
  - 2.3. Challenges
  - 2.4. Network Telemetry
  - 2.5. The Necessity of a Network Telemetry Framework
- 3. Network Telemetry Framework
  - 3.1. Top-Level Modules
    - 3.1.1. Management Plane Telemetry
    - 3.1.2. Control Plane Telemetry
    - 3.1.3. Forwarding Plane Telemetry
    - 3.1.4. External Data Telemetry
  - 3.2. Second-Level Function Components
  - 3.3. Data Acquisition Mechanism and Type Abstraction
  - 3.4. Mapping Existing Mechanisms into the Framework
- 4. Evolution of Network Telemetry Applications
- 5. Security Considerations
- 6. IANA Considerations
- 7. Informative References

## Appendix A. A Survey on Existing Network Telemetry Techniques

- A.1. Management Plane Telemetry
  - A.1.1. Push Extensions for NETCONF
  - A.1.2. gRPC Network Management Interface
- A.2. Control Plane Telemetry
  - A.2.1. BGP Monitoring Protocol
- A.3. Data Plane Telemetry
  - A.3.1. Alternate-Marking (AM) Technology
  - A.3.2. Dynamic Network Probe
  - A.3.3. IP Flow Information Export (IPFIX) Protocol
  - A.3.4. In Situ OAM
  - A.3.5. Postcard-Based Telemetry
  - A.3.6. Existing OAM for Specific Data Planes
- A.4. External Data and Event Telemetry
  - A.4.1. Sources of External Events
  - A.4.2. Connectors and Interfaces

Acknowledgments

Contributors

**Authors' Addresses** 

## 1. Introduction

Network visibility is the ability of management tools to see the state and behavior of a network, which is essential for successful network operation. Network telemetry revolves around network data that 1) can help provide insights about the current state of the network, including network devices, forwarding, control, and management planes; 2) can be generated and obtained through a variety of techniques, including but not limited to network instrumentation and measurements; and 3) can be processed for purposes ranging from service assurance to network security using a wide variety of data analytical techniques. In this document, network telemetry refers to both the data itself (i.e., "Network Telemetry Data") and the techniques and processes used to generate, export, collect, and consume that data for use by potentially automated management applications. Network telemetry extends beyond the classical network Operations, Administration, and Management (OAM) techniques and expects to support better flexibility, scalability, accuracy, coverage, and performance.

However, the term "network telemetry" lacks an unambiguous definition. The scope and coverage of it cause confusion and misunderstandings. It is beneficial to clarify the concept and provide a clear architectural framework for network telemetry, so we can articulate the technical field and better align the related techniques and standard works.

To fulfill such an undertaking, we first discuss some key characteristics of network telemetry that set a clear distinction from the conventional network OAM and show that some conventional OAM technologies can be considered a subset of the network telemetry technologies. We then provide an architectural framework for network telemetry that includes four modules, each associated with a different category of telemetry data and corresponding procedures. All the modules are internally structured in the same way, including components that allow the operator to configure data sources in regard to what data to generate and how to make that available to client applications, components that instrument the underlying data sources, and components that perform the actual rendering, encoding, and exporting of the generated data. We show how the network telemetry framework can benefit current and future network operations. Based on the distinction of modules and function components, we can map the existing and emerging techniques and protocols into the framework. The framework can also simplify designing, maintaining, and understanding a network telemetry system. In addition, we outline the evolution stages of the network telemetry system and discuss the potential security concerns.

The purpose of the framework and taxonomy is to set a common ground for the collection of related work and provide guidance for future technique and standard developments. To the best of our knowledge, this document is the first such effort for network telemetry in industry standards organizations. This document does not define specific technologies.

# 1.1. Applicability Statement

Large-scale network data collection is a major threat to user privacy and may be indistinguishable from pervasive monitoring [RFC7258]. The network telemetry framework presented in this document must not be applied to generating, exporting, collecting, analyzing, or

retaining individual user data or any data that can identify end users or characterize their behavior without consent. Based on this principle, the network telemetry framework is not applicable to networks whose endpoints represent individual users, such as general-purpose access networks.

# 1.2. Glossary

Before further discussion, we list some key terminology and abbreviations used in this document. There is an intended differentiation between the terms of network telemetry and OAM. However, it should be understood that there is not a hard-line distinction between the two concepts. Rather, network telemetry is considered an extension of OAM. It covers all the existing OAM protocols but puts more emphasis on the newer and emerging techniques and protocols concerning all aspects of network data from acquisition to consumption.

AI: Artificial Intelligence. In the network domain, AI refers to machine-learning-based

technologies for automated network operation and other tasks.

AM: Alternate Marking. A flow performance measurement method, as specified in

[RFC8321].

BMP: BGP Monitoring Protocol. Specified in [RFC7854].

DPI: Deep Packet Inspection. Refers to the techniques that examine packets beyond

packet L3/L4 headers.

gNMI: gRPC Network Management Interface. A network management protocol from the

OpenConfig Operator Working Group, mainly contributed by Google. See [gnmi] for

details.

GPB: Google Protocol Buffer. An extensible mechanism for serializing structured data. See

[gpb] for details.

gRPC: gRPC Remote Procedure Call. An open-source high-performance RPC framework that

gNMI is based on. See [grpc] for details.

IPFIX: IP Flow Information Export Protocol. Specified in [RFC7011].

IOAM: In situ OAM [RFC9197]. A data plane on-path telemetry technique.

JSON: JavaScript Object Notation. An open standard file format and data interchange

format that uses human-readable text to store and transmit data objects, as

specified in [RFC8259].

MIB: Management Information Base. A database used for managing the entities in a

network.

NETCONF: Network Configuration Protocol. Specified in [RFC6241].

NetFlow: A Cisco protocol used for flow record collecting, as described in [RFC3954].

Network Telemetry: The process and instrumentation for acquiring and utilizing network data remotely for network monitoring and operation. A general term for a large set of network visibility techniques and protocols, concerning aspects like data generation, collection, correlation, and consumption. Network telemetry addresses current network operation issues and enables smooth evolution toward future intent-driven autonomous networks.

NMS: Network Management System. Refers to applications that allow network administrators to manage a network.

OAM: Operations, Administration, and Maintenance. A group of network management functions that provide network fault indication, fault localization, performance information, and data and diagnosis functions. Most conventional network monitoring techniques and protocols belong to network OAM.

PBT: Postcard-Based Telemetry. A data plane on-path telemetry technique. A representative technique is described in [IPPM-IOAM-DIRECT-EXPORT].

RESTCONF: An HTTP-based protocol that provides a programmatic interface for accessing data defined in YANG, using the datastore concepts defined in NETCONF, as specified in [RFC8040].

SMIv2: Structure of Management Information Version 2. Defines MIB objects, as specified in [RFC2578].

SNMP: Simple Network Management Protocol. Versions 1, 2, and 3 are specified in [RFC1157], [RFC3416], and [RFC3411], respectively.

XML: Extensible Markup Language. A markup language for data encoding that is both human readable and machine readable, as specified by W3C [W3C.REC-xml-20081126].

YANG: YANG is a data modeling language for the definition of data sent over network management protocols such as NETCONF and RESTCONF. YANG is defined in [RFC6020] and [RFC7950].

YANG ECA: A YANG model for Event-Condition-Action policies, as defined in [NETMOD-ECA-POLICY].

YANG-Push: A mechanism that allows subscriber applications to request a stream of updates from a YANG datastore on a network device. Details are specified in [RFC8639] and [RFC8641].

# 2. Background

The term "big data" is used to describe the extremely large volume of data sets that can be analyzed computationally to reveal patterns, trends, and associations. Networks are undoubtedly a source of big data because of their scale and the volume of network traffic they

forward. When a network's endpoints do not represent individual users (e.g., in industrial, datacenter, and infrastructure contexts), network operations can often benefit from large-scale data collection without breaching user privacy.

Today, one can access advanced big data analytics capability through a plethora of commercial and open-source platforms (e.g., Apache Hadoop), tools (e.g., Apache Spark), and techniques (e.g., machine learning). Thanks to the advance of computing and storage technologies, network big data analytics give network operators an opportunity to gain network insights and move towards network autonomy. Some operators start to explore the application of Artificial Intelligence (AI) to make sense of network data. Software tools can use the network data to detect and react on network faults, anomalies, and policy violations, as well as predict future events. In turn, the network policy updates for planning, intrusion prevention, optimization, and self-healing may be applied.

It is conceivable that an autonomic network [RFC7575] is the logical next step for network evolution following Software-Defined Networking (SDN), which aims to reduce (or even eliminate) human labor, make more efficient use of network resources, and provide better services more aligned with customer requirements. The IETF ANIMA Working Group is dedicated to developing and maintaining protocols and procedures for automated network management and control of professionally managed networks. The related technique of Intent-Based Networking (IBN) [NMRG-IBN-CONCEPTS-DEFINITIONS] requires network visibility and telemetry data in order to ensure that the network is behaving as intended.

However, while the data processing capability is improved and applications require more data to function better, the networks lag behind in extracting and translating network data into useful and actionable information in efficient ways. The system bottleneck is shifting from data consumption to data supply. Both the number of network nodes and the traffic bandwidth keep increasing at a fast pace. The network configuration and policy change at smaller time slots than before. More subtle events and fine-grained data through all network planes need to be captured and exported in real time. In a nutshell, it is a challenge to get enough high-quality data out of the network in a manner that is efficient, timely, and flexible. Therefore, we need to survey the existing technologies and protocols and identify any potential gaps.

In the remainder of this section, we first clarify the scope of network data (i.e., telemetry data) relevant in this document. Then, we discuss several key use cases for network operations of today and the future. Next, we show why the current network OAM techniques and protocols are insufficient for these use cases. The discussion underlines the need for new methods, techniques, and protocols, as well as the extensions of existing ones, which we assign under the umbrella term "Network Telemetry".

# 2.1. Telemetry Data Coverage

Any information that can be extracted from networks (including the data plane, control plane, and management plane) and used to gain visibility or as a basis for actions is considered telemetry data. It includes statistics, event records and logs, snapshots of state, configuration data, etc. It also covers the outputs of any active and passive measurements [RFC7799]. In some cases, raw data is processed in network before being sent to a data consumer. Such processed

data is also considered telemetry data. The value of telemetry data varies. In some cases, if the cost is acceptable, less but higher-quality data are preferred rather than a lot of low-quality data. A classification of telemetry data is provided in Section 3. To preserve the privacy of end users, no user packet content should be collected. Specifically, the data objects generated, exported, and collected by a network telemetry application should not include any packet payload from traffic associated with end-user systems.

#### 2.2. Use Cases

The following set of use cases is essential for network operations. While the list is by no means exhaustive, it is enough to highlight the requirements for data velocity, variety, volume, and veracity, the attributes of big data, in networks.

- Security: Network intrusion detection and prevention systems need to monitor network traffic and activities and act upon anomalies. Given increasingly sophisticated attack vectors coupled with increasingly severe consequences of security breaches, new tools and techniques need to be developed, relying on wider and deeper visibility into networks. The ultimate goal is to achieve security with no, or only minimal, human intervention and without disrupting legitimate traffic flows.
- Policy and Intent Compliance: Network policies are the rules that constrain the services for network access, provide service differentiation, or enforce specific treatment on the traffic. For example, a service function chain is a policy that requires the selected flows to pass through a set of ordered network functions. Intent, as defined in [NMRG-IBN-CONCEPTS-DEFINITIONS], is a set of operational goals that a network should meet and outcomes that a network is supposed to deliver, defined in a declarative manner without specifying how to achieve or implement them. An intent requires a complex translation and mapping process before being applied on networks. While a policy or intent is enforced, the compliance needs to be verified and monitored continuously by relying on visibility that is provided through network telemetry data. Any violation must be reported immediately this will alert the network administrator to the policy or intent violation and will potentially result in updates to how the policy or intent is applied in the network to ensure that it remains in force.
- SLA Compliance: A Service Level Agreement (SLA) is a service contract between a service provider and a client, which includes the metrics for the service measurement and remedy/ penalty procedures when the service level misses the agreement. Users need to check if they get the service as promised, and network operators need to evaluate how they can deliver services that meet the SLA based on real-time network telemetry data, including data from network measurements.
- Root Cause Analysis: Many network failures can be the effect of a sequence of chained events. Troubleshooting and recovery require quick identification of the root cause of any observable issues. However, the root cause is not always straightforward to identify, especially when the failure is sporadic and the number of event messages, both related and unrelated to the same cause, is overwhelming. While technologies such as machine learning can be used for root cause analysis, it is up to the network to sense and provide the relevant diagnostic data that are either actively fed into or passively retrieved by the root cause analysis applications.

- Network Optimization: This covers all short-term and long-term network optimization techniques, including load balancing, Traffic Engineering (TE), and network planning. Network operators are motivated to optimize their network utilization and differentiate services for better Return on Investment (ROI) or lower Capital Expenditure (CAPEX). The first step is to know the real-time network conditions before applying policies for traffic manipulation. In some cases, microbursts need to be detected in a very short time frame so that fine-grained traffic control can be applied to avoid network congestion. Long-term planning of network capacity and topology requires analysis of real-world network telemetry data that is obtained over long periods of time.
- Event Tracking and Prediction: The visibility into traffic path and performance is critical for services and applications that rely on healthy network operation. Numerous related network events are of interest to network operators. For example, network operators want to learn where and why packets are dropped for an application flow. They also want to be warned of issues in advance, so proactive actions can be taken to avoid catastrophic consequences.

# 2.3. Challenges

For a long time, network operators have relied upon SNMP [RFC3416], Command-Line Interface (CLI), or Syslog [RFC5424] to monitor the network. Some other OAM techniques as described in [RFC7276] are also used to facilitate network troubleshooting. These conventional techniques are not sufficient to support the above use cases for the following reasons:

- Most use cases need to continuously monitor the network and dynamically refine the data collection in real time. Poll-based low-frequency data collection is ill-suited for these applications. Subscription-based streaming data directly pushed from the data source (e.g., the forwarding chip) is preferred to provide sufficient data quantity and precision at scale.
- Comprehensive data is needed, ranging from packet processing engines to traffic managers, line cards to main control boards, user flows to control protocol packets, device configurations to operations, and physical layers to application layers. Conventional OAM only covers a narrow range of data (e.g., SNMP only handles data from the Management Information Base (MIB)). Classical network devices cannot provide all the necessary probes. More open and programmable network devices are therefore needed.
- Many application scenarios need to correlate network-wide data from multiple sources (i.e., from distributed network devices, different components of a network device, or different network planes). A piecemeal solution is often lacking the capability to consolidate the data from multiple sources. The composition of a complete solution, as partly proposed by Autonomic Resource Control Architecture (ARCA) [NMRG-ANTICIPATED-ADAPTATION], will be empowered and guided by a comprehensive framework.
- Some conventional OAM techniques (e.g., CLI and Syslog) lack a formal data model. The unstructured data hinder the tool automation and application extensibility. Standardized data models are essential to support the programmable networks.
- Although some conventional OAM techniques support data push (e.g., SNMP Trap [RFC2981] [RFC3877], Syslog, and sFlow [RFC3176]), the pushed data are limited to only predefined management plane warnings (e.g., SNMP Trap) or sampled user packets (e.g., sFlow). Network

- operators require the data with arbitrary source, granularity, and precision, which is beyond the capability of the existing techniques.
- Conventional passive measurement techniques can either consume excessive network
  resources and produce excessive redundant data or lead to inaccurate results; on the other
  hand, conventional active measurement techniques can interfere with the user traffic, and
  their results are indirect. Techniques that can collect direct and on-demand data from user
  traffic are more favorable.

These challenges were addressed by newer standards and techniques (e.g., IPFIX/Netflow, Packet Sampling (PSAMP), IOAM, and YANG-Push), and more are emerging. These standards and techniques need to be recognized and accommodated in a new framework.

# 2.4. Network Telemetry

Network telemetry has emerged as a mainstream technical term to refer to the network data collection and consumption techniques. Several network telemetry techniques and protocols (e.g., IPFIX [RFC7011] and gRPC [grpc]) have been widely deployed. Network telemetry allows separate entities to acquire data from network devices so that data can be visualized and analyzed to support network monitoring and operation. Network telemetry covers the conventional network OAM and has a wider scope. For instance, it is expected that network telemetry can provide the necessary network insight for autonomous networks and address the shortcomings of conventional OAM techniques.

Network telemetry usually assumes machines as data consumers rather than human operators. Hence, network telemetry can directly trigger the automated network operation, while in contrast, some conventional OAM tools were designed and used to help human operators to monitor and diagnose the networks and guide manual network operations. Such a proposition leads to very different techniques.

Although new network telemetry techniques are emerging and subject to continuous evolution, several characteristics of network telemetry have been well accepted. Note that network telemetry is intended to be an umbrella term covering a wide spectrum of techniques, so the following characteristics are not expected to be held by every specific technique.

- Push and Streaming: Instead of polling data from network devices, telemetry collectors subscribe to streaming data pushed from data sources in network devices.
- Volume and Velocity: Telemetry data is intended to be consumed by machines rather than by human beings. Therefore, the data volume can be huge, and the processing is optimized for the needs of automation in real time.
- Normalization and Unification: Telemetry aims to address the overall network automation needs. Efforts are made to normalize the data representation and unify the protocols, so as to simplify data analysis and provide integrated analysis across heterogeneous devices and data sources across a network.
- Model-Based: Telemetry data is modeled in advance, which allows applications to configure and consume data with ease.

- Data Fusion: The data for a single application can come from multiple data sources (e.g., cross-domain, cross-device, and cross-layer) that are based on a common name/ID and need to be correlated to take effect.
- Dynamic and Interactive: Since the network telemetry means to be used in a closed control loop for network automation, it needs to run continuously and adapt to the dynamic and interactive gueries from the network operation controller.

In addition, an ideal network telemetry solution may also have the following features or properties:

- In-Network Customization: The data that is generated can be customized in network at runtime to cater to the specific need of applications. This needs the support of a programmable data plane, which allows probes with custom functions to be deployed at flexible locations.
- In-Network Data Aggregation and Correlation: Network devices and aggregation points can work out which events and what data needs to be stored, reported, or discarded, thus reducing the load on the central collection and processing points while still ensuring that the right information is ready to be processed in a timely way.
- In-Network Processing: Sometimes it is not necessary or feasible to gather all information to a central point to be processed and acted upon. It is possible for the data processing to be done in network, allowing reactive actions to be taken locally.
- Direct Data Plane Export: The data originated from data plane forwarding chips can be directly exported to the data consumer for efficiency, especially when the data bandwidth is large and real-time processing is required.
- In-Band Data Collection: In addition to the passive and active data collection approaches, the new hybrid approach allows to directly collect data for any target flow on its entire forwarding path [OPSAWG-IFIT-FRAMEWORK].

It is worth noting that a network telemetry system should not be intrusive to normal network operations by avoiding the pitfall of the "observer effect". That is, it should not change the network behavior and affect the forwarding performance. Moreover, high-volume telemetry traffic may cause network congestion unless proper isolation or traffic engineering techniques are in place, or congestion control mechanisms ensure that telemetry traffic backs off if it exceeds the network capacity. [RFC8084] and [RFC8085] are relevant Best Current Practices (BCPs) in this space.

Although in many cases a system for network telemetry involves a remote data collecting and consuming entity, it is important to understand that there are no inherent assumptions about how a system should be architected. While a network architecture with a centralized controller (e.g., SDN) seems to be a natural fit for network telemetry, network telemetry can work in distributed fashions as well. For example, telemetry data producers and consumers can have a peer-to-peer relationship, in which a network node can be the direct consumer of telemetry data from other nodes.

# 2.5. The Necessity of a Network Telemetry Framework

Network data analytics (e.g., machine learning) is applied for network operation automation, relying on abundant and coherent data from networks. Data acquisition that is limited to a single source and static in nature will in many cases not be sufficient to meet an application's telemetry data needs. As a result, multiple data sources, involving a variety of techniques and standards, will need to be integrated. It is desirable to have a framework that classifies and organizes different telemetry data sources and types, defines different components of a network telemetry system and their interactions, and helps coordinate and integrate multiple telemetry approaches across layers. This allows flexible combinations of data for different applications, while normalizing and simplifying interfaces. In detail, such a framework would benefit the development of network operation applications for the following reasons:

- Future networks, autonomous or otherwise, depend on holistic and comprehensive network visibility. Use cases and applications are better when supported uniformly and coherently using an integrated, converged mechanism and common telemetry data representations wherever feasible. Therefore, the protocols and mechanisms should be consolidated into a minimum yet comprehensive set. A telemetry framework can help to normalize the technique developments.
- Network visibility presents multiple viewpoints. For example, the device viewpoint takes the network infrastructure as the monitoring object from which the network topology and device status can be acquired, and the traffic viewpoint takes the flows or packets as the monitoring object from which the traffic quality and path can be acquired. An application may need to switch its viewpoint during operation. It may also need to correlate a service and its impact on user experience (UE) to acquire the comprehensive information.
- Applications require network telemetry to be elastic in order to make efficient use of network resources and reduce the impact of processing related to network telemetry on network performance. For example, routine network monitoring should cover the entire network with a low data sampling rate. Only when issues arise or critical trends emerge should telemetry data sources be modified and telemetry data rates be boosted as needed.
- Efficient data aggregation is critical for applications to reduce the overall quantity of data and improve the accuracy of analysis.

A telemetry framework collects all the telemetry-related works from different sources and working groups within the IETF. This makes it possible to assemble a comprehensive network telemetry system and to avoid repetitious or redundant work. The framework should cover the concepts and components from the standardization perspective. This document describes the modules that make up a network telemetry framework and decomposes the telemetry system into a set of distinct components that existing and future work can easily map to.

# 3. Network Telemetry Framework

The top-level network telemetry framework partitions the network telemetry into four modules based on the telemetry data object source and represents their relationship. Once the network operation applications acquire the data from these modules, they can apply data analytics and take actions. At the next level, the framework decomposes each module into separate components. Each of these modules follows the same underlying structure, with one component dedicated to the configuration of data subscriptions and data sources, a second component dedicated to encoding and exporting data, and a third component instrumenting the generation of telemetry related to the underlying resources. Throughout the framework, the same set of abstract data-acquiring mechanisms and data types (Section 3.3) are applied. The two-level architecture with the uniform data abstraction helps accurately pinpoint a protocol or technique to its position in a network telemetry system or disaggregates a network telemetry system into manageable parts.

# 3.1. Top-Level Modules

Telemetry can be applied on the forwarding plane, control plane, and management plane in a network, as well as on other sources out of the network, as shown in Figure 1. Therefore, we categorize the network telemetry into four distinct modules (management plane, control plane, forwarding plane, and external data and event telemetry) with each having its own interface to network operation applications.

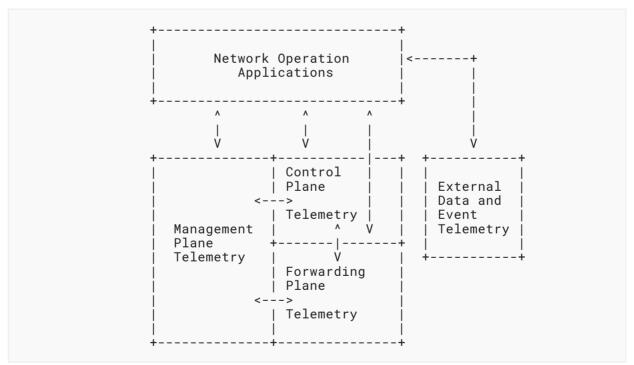


Figure 1: Modules in Layer Category of the Network Telemetry Framework

The rationale of this partition lies in the different telemetry data objects that result in different data sources and export locations. Such differences have profound implications on in-network data programming and processing capability, data encoding and the transport protocol, and required data bandwidth and latency. Data can be sent directly or proxied via the control and management planes. There are advantages/disadvantages to both approaches.

Note that in some cases, the network controller itself may be the source of telemetry data that is unique to it or derived from the telemetry data collected from the network elements. Some of the principles and taxonomy specific to the control plane and management plane telemetry could also be applied to the controller when it is required to provide the telemetry data to network operation applications hosted outside. The scope of this document is focused on the network elements telemetry, and further details related to controllers are thus out of scope.

We summarize the major differences of the four modules in Table 1. They are compared from six angles:

- Data Object
- Data Export Location
- Data Model
- Data Encoding
- Telemetry Application Protocol
- Data Transport Method

Data Object is the target and source of each module. Because the data source varies, the location where data is mostly conveniently exported also varies. For example, forwarding plane data mainly originates as data exported from the forwarding Application-Specific Integrated Circuits (ASICs), while control plane data mainly originates from the protocol daemons running on the control CPU(s). For convenience and efficiency, it is preferred to export the data off the device from locations near the source. Because the locations that can export data have different capabilities, different choices of data models, encoding, and transport methods are made to balance the performance and cost. For example, the forwarding chip has high throughput but limited capacity for processing complex data and maintaining state, while the main control CPU is capable of complex data and state processing but has limited bandwidth for high throughput data. As a result, the suitable telemetry protocol for each module can be different. Some representative techniques are shown in the corresponding table blocks to highlight the technical diversity of these modules. Note that the selected techniques just reflect the de facto state of the art and are by no means exhaustive (e.g., IPFIX can also be implemented over TCP and SCTP, but that is not recommended for the forwarding plane). The key point is that one cannot expect to use a universal protocol to cover all the network telemetry requirements.

Madala	N/ and a state and	Control Dlane	Farmandin a Dlana	Forteres al Data
Module	Management Plane	Control Plane	Forwarding Plane	External Data
Object	configuration and operation state	control protocol and signaling, RIB	flow and packet QoS, traffic stat., buffer and queue stat., FIB, Access Control List (ACL)	terminal, social, and environmental
Export Location	main control CPU	main control CPU, linecard CPU, or forwarding chip	forwarding chip or linecard CPU; main control CPU unlikely	various
Data Model	YANG, MIB, syslog	YANG, custom	YANG, custom	YANG, custom
Data Encoding	GPB, JSON, XML	GPB, JSON, XML, plain text	plain text	GPB, JSON, XML, plain text
Application Protocol	gRPC, NETCONF, RESTCONF	gRPC, NETCONF, IPFIX, traffic mirroring	IPFIX, traffic mirroring, gRPC, NETFLOW	gRPC
Data Transport	HTTP(S), TCP	HTTP(S), TCP, UDP	UDP	HTTP(S), TCP, UDP

Table 1: Comparison of Data Object Modules

Note that the interaction with the applications that consume network telemetry data can be indirect. Some in-device data transfer is possible. For example, in the management plane telemetry, the management plane will need to acquire data from the data plane. Some operational states can only be derived from data plane data sources such as the interface status and statistics. As another example, obtaining control plane telemetry data may require the ability to access the Forwarding Information Base (FIB) of the data plane.

On the other hand, an application may involve more than one plane and interact with multiple planes simultaneously. For example, an SLA compliance application may require both the data plane telemetry and the control plane telemetry.

The requirements and challenges for each module are summarized as follows (note that the requirements may pertain across all telemetry modules; however, we emphasize those that are most pronounced for a particular plane).

#### 3.1.1. Management Plane Telemetry

The management plane of network elements interacts with the Network Management System (NMS) and provides information such as performance data, network logging data, network warning and defects data, and network statistics and state data. The management plane includes many protocols, including the classical SNMP and syslog. Regardless the protocol, management plane telemetry must address the following requirements:

- Convenient Data Subscription: An application should have the freedom to choose which data is exported (see Section 3.3) and the means and frequency of how that data is exported (e.g., on-change or periodic subscription).
- Structured Data: For automatic network operation, machines will replace humans for network data comprehension. Data modeling languages, such as YANG, can efficiently describe structured data and normalize data encoding and transformation.
- High-Speed Data Transport: In order to keep up with the velocity of information, a data source needs to be able to send large amounts of data at high frequency. Compact encoding formats or data compression schemes are needed to reduce the quantity of data and improve the data transport efficiency. The subscription mode, by replacing the query mode, reduces the interactions between clients and servers and helps to improve the data source's efficiency.
- Network Congestion Avoidance: The application must protect the network from congestion with congestion control mechanisms or, at minimum, with circuit breakers. [RFC8084] and [RFC8085] provide some solutions in this space.

#### 3.1.2. Control Plane Telemetry

The control plane telemetry refers to the health condition monitoring of different network control protocols at all layers of the protocol stack. Keeping track of the operational status of these protocols is beneficial for detecting, localizing, and even predicting various network issues, as well as for network optimization, in real time and with fine granularity. Some particular challenges and issues faced by the control plane telemetry are as follows:

- How to correlate the End-to-End (E2E) Key Performance Indicators (KPIs) to a specific layer's KPIs. For example, IPTV users may describe their UE by the video smoothness and definition. Then in case of an unusually poor UE KPI or a service disconnection, it is non-trivial to delimit and pinpoint the issue in the responsible protocol layer (e.g., the transport layer or the network layer), the responsible protocol (e.g., IS-IS or BGP at the network layer), and finally the responsible device(s) with specific reasons.
- Conventional OAM-based approaches for control plane KPI measurement, which include Ping (L3), Traceroute (L3), Y.1731 [y1731] (L2), and so on. One common issue behind these methods is that they only measure the KPIs instead of reflecting the actual running status of these protocols, making them less effective or efficient for control plane troubleshooting and network optimization.
- How more research is needed for the BGP monitoring protocol (BMP). BMP is an example of the control plane telemetry; it is currently used for monitoring BGP routes and enables rich

applications, such as BGP peer analysis, Autonomous System (AS) analysis, prefix analysis, and security analysis. However, the monitoring of other layers, protocols, and the cross-layer, cross-protocol KPI correlations are still in their infancy (e.g., IGP monitoring is not as extensive as BMP), which requires further research.

Note that the requirement and solutions for network congestion avoidance are also applicable to the control plane telemetry.

#### 3.1.3. Forwarding Plane Telemetry

An effective forwarding plane telemetry system relies on the data that the network device can expose. The quality, quantity, and timeliness of data must meet some stringent requirements. This raises some challenges for the network data plane devices where the first-hand data originates.

- A data plane device's main function is user traffic processing and forwarding. While supporting network visibility is important, the telemetry is just an auxiliary function, and it should strive to not impede normal traffic processing and forwarding (i.e., the forwarding behavior should not be altered, and the trade-off between forwarding performance and telemetry should be well-balanced).
- Network operation applications require end-to-end visibility across various sources, which can result in a huge volume of data. However, the sheer quantity of data must not exhaust the network bandwidth, regardless of the data delivery approach (i.e., whether through in-band or out-of-band channels).
- The data plane devices must provide timely data with the minimum possible delay. Long processing, transport, storage, and analysis delay can impact the effectiveness of the control loop and even render the data useless.
- The data should be structured, labeled, and easy for applications to parse and consume. At the same time, the data types needed by applications can vary significantly. The data plane devices need to provide enough flexibility and programmability to support the precise data provision for applications.
- The data plane telemetry should support incremental deployment and work even though some devices are unaware of the system.
- The requirement and solutions for network congestion avoidance are also applicable to the forwarding plane telemetry.

Although not specific to the forwarding plane, these challenges are more difficult for the forwarding plane because of the limited resources and flexibility. Data plane programmability is essential to support network telemetry. Newer data plane forwarding chips are equipped with advanced telemetry features and provide flexibility to support customized telemetry functions.

Technique Taxonomy: This pertains to how one instruments the telemetry; there can be multiple possible dimensions to classify the forwarding plane telemetry techniques.

• Active, Passive, and Hybrid: This dimension pertains to the end-to-end measurement. Active and passive methods (as well as the hybrid types) are well documented in [RFC7799]. Passive methods include TCPDUMP, IPFIX [RFC7011], sFlow, and traffic mirroring. These methods usually have low data coverage. The bandwidth cost is very high in order to improve the data

coverage. On the other hand, active methods include Ping, the One-Way Active Measurement Protocol (OWAMP) [RFC4656], the Two-Way Active Measurement Protocol (TWAMP) [RFC5357], the Simple Two-way Active Measurement Protocol (STAMP) [RFC8762], and Cisco's SLA Protocol [RFC6812]. These methods are intrusive and only provide indirect network measurements. Hybrid methods, including IOAM [RFC9197], Alternate Marking (AM) [RFC8321], and Multipoint Alternate Marking [RFC8889], provide a well-balanced and more flexible approach. However, these methods are also more complex to implement.

- In-Band and Out-of-Band: Telemetry data carried in user packets before being exported to a data collector is considered in-band (e.g., IOAM [RFC9197]). Telemetry data that is directly exported to a data collector without modifying user packets is considered out-of-band (e.g., the postcard-based approach described in Appendix A.3.5). It is also possible to have hybrid methods, where only the telemetry instruction or partial data is carried by user packets (e.g., AM [RFC8321]).
- End-to-End and In-Network: End-to-end methods start from, and end at, the network end hosts (e.g., Ping). In-network methods work in networks and are transparent to end hosts. However, if needed, in-network methods can be easily extended into end hosts.
- Data Subject: Depending on the telemetry objective, the methods can be flow based (e.g., IOAM [RFC9197]), path based (e.g., Traceroute), and node based (e.g., IPFIX [RFC7011]). The various data objects can be packet, flow record, measurement, states, and signal.

#### 3.1.4. External Data Telemetry

Events that occur outside the boundaries of the network system are another important source of network telemetry. Correlating both internal telemetry data and external events with the requirements of network systems, as presented in [NMRG-ANTICIPATED-ADAPTATION], provides a strategic and functional advantage to management operations.

As with other sources of telemetry information, the data and events must meet strict requirements, especially in terms of timeliness, which is essential to properly incorporate external event information into network management applications. The specific challenges are described as follows:

- The role of the external event detector can be played by multiple elements, including hardware (e.g., physical sensors, such as seismometers) and software (e.g., big data sources that can analyze streams of information, such as Twitter messages). Thus, the transmitted data must support different shapes but, at the same time, follow a common but extensible schema.
- Since the main function of the external event detectors is to perform the notifications, their timeliness is assumed. However, once messages have been dispatched, they must be quickly collected and inserted into the control plane with variable priority, which is higher for important sources and events and lower for secondary ones.
- The schema used by external detectors must be easily adopted by current and future devices and applications. Therefore, it must be easily mapped to current data models, such as in terms of YANG.
- As the communication with external entities outside the boundary of a provider network may be realized over the Internet, the risk of congestion is even more relevant in this context

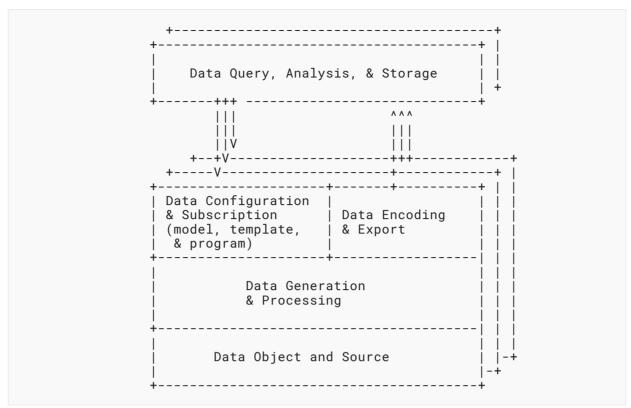
and proper countermeasures must be taken. Solutions such as network transport circuit breakers are needed as well.

Organizing both internal and external telemetry information together will be key for the general exploitation of the management possibilities of current and future network systems, as reflected in the incorporation of cognitive capabilities to new hardware and software (virtual) elements.

# 3.2. Second-Level Function Components

The telemetry module at each plane can be further partitioned into five distinct conceptual components:

- Data Query, Analysis, and Storage: This component works at the network operation application block in Figure 1. It is normally a part of the network management system at the receiver side. On one hand, it is responsible for issuing data requirements. The data of interest can be modeled data through configuration or custom data through programming. The data requirements can be queries for one-shot data or subscriptions for events or streaming data. On the other hand, it receives, stores, and processes the returned data from network devices. Data analysis can be interactive to initiate further data queries. This component can reside in either network devices or remote controllers. It can be centralized and distributed and involve one or more instances.
- Data Configuration and Subscription: This component manages data queries on devices. It determines the protocol and channel for applications to acquire desired data. This component is also responsible for configuring the desired data that might not be directly available from data sources. The subscription data can be described by models, templates, or programs.
- Data Encoding and Export: This component determines how telemetry data is delivered to the data analysis and storage component with access control. The data encoding and the transport protocol may vary due to the data export location.
- Data Generation and Processing: The requested data needs to be captured, filtered, processed, and formatted in network devices from raw data sources. This may involve in-network computing and processing on either the fast path or the slow path in network devices.
- Data Object and Source: This component determines the monitoring objects and original data sources provisioned in the device. A data source usually just provides raw data that needs further processing. Each data source can be considered a probe. Some data sources can be dynamically installed, while others will be more static.



*Figure 2: Components in the Network Telemetry Framework* 

# 3.3. Data Acquisition Mechanism and Type Abstraction

Broadly speaking, network data can be acquired through subscription (push) and query (poll). A subscription is a contract between publisher and subscriber. After initial setup, the subscribed data is automatically delivered to registered subscribers until the subscription expires. There are two variations of subscription. The subscriptions can be predefined, or the subscribers are allowed to configure and tailor the published data to their specific needs.

In contrast, queries are used when a client expects immediate and one-off feedback from network devices. The queried data may be directly extracted from some specific data source or synthesized and processed from raw data. Queries work well for interactive network telemetry applications.

In general, data can be pulled (i.e., queried) whenever needed, but in many cases, pushing the data (i.e., subscription) is more efficient, and it can reduce the latency of a client detecting a change. From the data consumer point of view, there are four types of data from network devices that a telemetry data consumer can subscribe or query:

- Simple Data: Data that are steadily available from some datastore or static probes in network devices.
- Derived Data: Data that need to be synthesized or processed in the network from raw data from one or more network devices. The data processing function can be statically or dynamically loaded into network devices.

- Event-triggered Data: Data that are conditionally acquired based on the occurrence of some events. An example of event-triggered data could be an interface changing operational state between up and down. Such data can be actively pushed through subscription or passively polled through query. There are many ways to model events, including using Finite State Machine (FSM) or Event Condition Action (ECA) [NETMOD-ECA-POLICY].
- Streaming Data: Data that are continuously generated. It can be a time series or the dump of databases. For example, an interface packet counter is exported every second. The streaming data reflect real-time network states and metrics and require large bandwidth and processing power. The streaming data are always actively pushed to the subscribers.

The above telemetry data types are not mutually exclusive. Rather, they are often composite. Derived data is composed of simple data; event-triggered data can be simple or derived; and streaming data can be based on some recurring event. The relationships of these data types are illustrated in Figure 3.

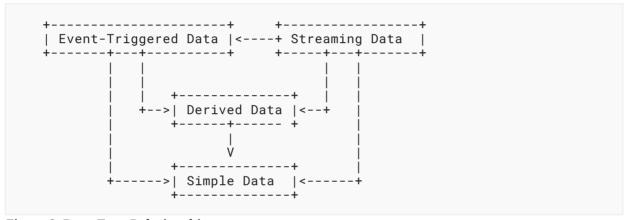


Figure 3: Data Type Relationship

Subscription usually deals with event-triggered data and streaming data, and query usually deals with simple data and derived data. But the other ways are also possible. Advanced network telemetry techniques are designed mainly for event-triggered or streaming data subscription and derived data query.

# 3.4. Mapping Existing Mechanisms into the Framework

The following table shows how the existing mechanisms (mainly published in IETF and with the emphasis on the latest new technologies) are positioned in the framework. Given the vast body of existing work, we cannot provide an exhaustive list, so the mechanisms in the tables should be considered as just examples. Also, some comprehensive protocols and techniques may cover multiple aspects or modules of the framework, so a name in a block only emphasizes one particular characteristic of it. More details about some listed mechanisms can be found in Appendix A.

	Management Plane	Control Plane	Forwarding Plane
data configuration and subscribe	gNMI, NETCONF, RESTCONF, SNMP, YANG- Push	gNMI, NETCONF, RESTCONF, YANG- Push	NETCONF, RESTCONF, YANG- Push
data generation and process	MIB, YANG	YANG	IOAM, PSAMP, PBT, AM
data encoding and export	gRPC, HTTP, TCP	ВМР, ТСР	IPFIX, UDP

Table 2: Existing Work Mapping

Although the framework is generally suitable for any network environments, the multi-domain telemetry has some unique challenges that deserve further architectural consideration, which is out of the scope of this document.

# 4. Evolution of Network Telemetry Applications

Network telemetry is an evolving technical area. As the network moves towards the automated operation, network telemetry applications undergo several stages of evolution, which add a new layer of requirements to the underlying network telemetry techniques. Each stage is built upon the techniques adopted by the previous stages plus some new requirements.

- Stage 0 Static Telemetry: The telemetry data source and type are determined at design time. The network operator can only configure how to use it with limited flexibility.
- Stage 1 Dynamic Telemetry: The custom telemetry data can be dynamically programmed or configured at runtime without interrupting the network operation, allowing a trade-off among resource, performance, flexibility, and coverage.
- Stage 2 Interactive Telemetry: The network operator can continuously customize and fine tune the telemetry data in real time to reflect the network operation's visibility requirements. Compared with Stage 1, the changes are frequent based on the real-time feedback. At this stage, some tasks can be automated, but human operators still need to sit in the middle to make decisions.
- Stage 3 Closed-Loop Telemetry: The telemetry is free from the interference of human operators, except for generating the reports. The intelligent network operation engine automatically issues the telemetry data requests, analyzes the data, and updates the network operations in closed control loops.

Existing technologies are ready for Stages 0 and 1. Individual applications for Stages 2 and 3 are also possible now. However, the future autonomic networks may need a comprehensive operation management system that works at Stages 2 and 3 to cover all the network operation tasks. A well-defined network telemetry framework is the first step towards this direction.

# 5. Security Considerations

The complexity of network telemetry raises significant security implications. For example, telemetry data can be manipulated to exhaust various network resources at each plane as well as the data consumer; falsified or tampered data can mislead the decision-making process and paralyze networks; and wrong configuration and programming for telemetry is equally harmful. The telemetry data is highly sensitive, which exposes a lot of information about the network and its configuration. Some of that information can make designing attacks against the network much easier (e.g., exact details of what software and patches have been installed) and allows an attacker to determine whether a device may be subject to unprotected security vulnerabilities.

Given that this document has proposed a framework for network telemetry and the telemetry mechanisms discussed are more extensive (in both message frequency and traffic amount) than the conventional network OAM concepts, we must also anticipate that new security considerations that may also arise. A number of techniques already exist for securing the forwarding plane, control plane, and management plane in a network, but it is important to consider if any new threat vectors are now being enabled via the use of network telemetry procedures and mechanisms.

This document proposes a conceptual architectural for collecting, transporting, and analyzing a wide variety of data sources in support of network applications. The protocols, data formats, and configurations chosen to implement this framework will dictate the specific security considerations. These considerations may include:

- Telemetry framework trust and policy models;
- Role management and access control for enabling and disabling telemetry capabilities;
- Protocol transport used for telemetry data and its inherent security capabilities;
- Telemetry data stores, storage encryption, methods of access, and retention practices;
- Tracking telemetry events and any abnormalities that might identify malicious attacks using telemetry interfaces.
- Authentication and integrity protection of telemetry data to make data more trustworthy;
   and
- Segregating the telemetry data traffic from the data traffic carried over the network (e.g., historically management access and management data may be carried via an independent management network).

Some security considerations highlighted above may be minimized or negated with policy management of network telemetry. In a network telemetry deployment, it would be advantageous to separate telemetry capabilities into different classes of policies, i.e., Role-Based Access Control and Event-Condition-Action policies. Also, potential conflicts between network telemetry mechanisms must be detected accurately and resolved quickly to avoid unnecessary network telemetry traffic propagation escalating into an unintended or intended denial-of-service attack.

Further study of the security issues will be required, and it is expected that the security mechanisms and protocols are developed and deployed along with a network telemetry system.

## 6. IANA Considerations

This document has no IANA actions.

### 7. Informative References

- [gnmi] Shakir, R., Shaikh, A., Borman, P., Hines, M., Lebsack, C., and C. Marrow, "gRPC Network Management Interface", IETF 98, March 2017, <a href="https://datatracker.ietf.org/meeting/98/materials/slides-98-rtgwg-gnmi-intro-draft-openconfig-rtgwg-gnmi-spec-00">https://datatracker.ietf.org/meeting/98/materials/slides-98-rtgwg-gnmi-intro-draft-openconfig-rtgwg-gnmi-spec-00</a>.
  - **[gph]** Google Developers, "Protocol Buffers", <a href="https://developers.google.com/protocol-buffers".">https://developers.google.com/protocol-buffers</a>.
- **[grpc]** gRPC, "gPPC: A high performance, open source universal RPC framework", <a href="https://grpc.io">https://grpc.io</a>.
- [IPPM-IOAM-DIRECT-EXPORT] Song, H., Gafni, B., Zhou, T., Li, Z., Brockners, F., Bhandari, S., Ed., Sivakolundu, R., and T. Mizrahi, Ed., "In-situ OAM Direct Exporting", Work in Progress, Internet-Draft, draft-ietf-ippm-ioam-direct-export-07, 13 October 2021, <a href="https://datatracker.ietf.org/doc/html/draft-ietf-ippm-ioam-direct-export-07">https://datatracker.ietf.org/doc/html/draft-ietf-ippm-ioam-direct-export-07</a>.

#### [IPPM-POSTCARD-BASED-TELEMETRY]

Song, H., Mirsky, G., Filsfils, C., Abdelsalam, A., Zhou, T., Li, Z., Mishra, G., Shin, J., and K. Lee, "In-Situ OAM Marking-based Direct Export", Work in Progress, Internet-Draft, draft-song-ippm-postcard-based-telemetry-12, 12 May 2022, <a href="https://datatracker.ietf.org/doc/html/draft-song-ippm-postcard-based-telemetry-12">https://datatracker.ietf.org/doc/html/draft-song-ippm-postcard-based-telemetry-12</a>.

- [NETCONF-DISTRIB-NOTIF] Zhou, T., Zheng, G., Voit, E., Graf, T., and P. Francois, "Subscription to Distributed Notifications", Work in Progress, Internet-Draft, draft-ietf-netconf-distributed-notif-03, 10 January 2022, <a href="https://datatracker.ietf.org/doc/html/draft-ietf-netconf-distributed-notif-03">https://datatracker.ietf.org/doc/html/draft-ietf-netconf-distributed-notif-03</a>.
- [NETCONF-UDP-NOTIF] Zheng, G., Zhou, T., Graf, T., Francois, P., Feng, A. H., and P. Lucente, "UDP-based Transport for Configured Subscriptions", Work in Progress, Internet-Draft, draft-ietf-netconf-udp-notif-05, 4 March 2022, <a href="https://datatracker.ietf.org/doc/html/draft-ietf-netconf-udp-notif-05">https://datatracker.ietf.org/doc/html/draft-ietf-netconf-udp-notif-05</a>.
- [NETMOD-ECA-POLICY] Wu, Q., Bryskin, I., Birkholz, H., Liu, X., and B. Claise, "A YANG Data model for ECA Policy Management", Work in Progress, Internet-Draft, draft-ietf-netmod-eca-policy-01, 19 February 2021, <a href="https://datatracker.ietf.org/doc/html/draft-ietf-netmod-eca-policy-01">https://datatracker.ietf.org/doc/html/draft-ietf-netmod-eca-policy-01</a>.

- [NMRG-ANTICIPATED-ADAPTATION] Martinez-Julia, P., Ed., "Exploiting External Event Detectors to Anticipate Resource Requirements for the Elastic Adaptation of SDN/NFV Systems", Work in Progress, Internet-Draft, draft-pedro-nmrg-anticipated-adaptation-02, 29 June 2018, <a href="https://datatracker.ietf.org/doc/html/draft-pedro-nmrg-anticipated-adaptation-02">https://datatracker.ietf.org/doc/html/draft-pedro-nmrg-anticipated-adaptation-02</a>.
- [NMRG-IBN-CONCEPTS-DEFINITIONS] Clemm, A., Ciavaglia, L., Granville, L. Z., and J. Tantsura, "Intent-Based Networking Concepts and Definitions", Work in Progress, Internet-Draft, draft-irtf-nmrg-ibn-concepts-definitions-09, 24 March 2022, <a href="https://datatracker.ietf.org/doc/html/draft-irtf-nmrg-ibn-concepts-definitions-09">https://datatracker.ietf.org/doc/html/draft-irtf-nmrg-ibn-concepts-definitions-09</a>>.
- [OPSAWG-DNP4IQ] Song, H., Ed. and J. Gong, "Requirements for Interactive Query with Dynamic Network Probes", Work in Progress, Internet-Draft, draft-song-opsawg-dnp4iq-01, 19 June 2017, <a href="https://datatracker.ietf.org/doc/html/draft-song-opsawg-dnp4iq-01">https://datatracker.ietf.org/doc/html/draft-song-opsawg-dnp4iq-01</a>>.
- [OPSAWG-IFIT-FRAMEWORK] Song, H., Qin, F., Chen, H., Jin, J., and J. Shin, "A Framework for Insitu Flow Information Telemetry", Work in Progress, Internet-Draft, draft-song-opsawg-ifit-framework-17, 22 February 2022, <a href="https://datatracker.ietf.org/doc/html/draft-song-opsawg-ifit-framework-17">https://datatracker.ietf.org/doc/html/draft-song-opsawg-ifit-framework-17</a>.
  - [RFC1157] Case, J., Fedor, M., Schoffstall, M., and J. Davin, "Simple Network Management Protocol (SNMP)", RFC 1157, DOI 10.17487/RFC1157, May 1990, <a href="https://www.rfc-editor.org/info/rfc1157">https://www.rfc-editor.org/info/rfc1157</a>>.
  - [RFC2578] McCloghrie, K., Ed., Perkins, D., Ed., and J. Schoenwaelder, Ed., "Structure of Management Information Version 2 (SMIv2)", STD 58, RFC 2578, DOI 10.17487/RFC2578, April 1999, <a href="https://www.rfc-editor.org/info/rfc2578">https://www.rfc-editor.org/info/rfc2578</a>>.
  - [RFC2981] Kavasseri, R., Ed., "Event MIB", RFC 2981, DOI 10.17487/RFC2981, October 2000, <a href="https://www.rfc-editor.org/info/rfc2981">https://www.rfc-editor.org/info/rfc2981</a>.
  - [RFC3176] Phaal, P., Panchen, S., and N. McKee, "InMon Corporation's sFlow: A Method for Monitoring Traffic in Switched and Routed Networks", RFC 3176, DOI 10.17487/RFC3176, September 2001, <a href="https://www.rfc-editor.org/info/rfc3176">https://www.rfc-editor.org/info/rfc3176</a>.
  - [RFC3411] Harrington, D., Presuhn, R., and B. Wijnen, "An Architecture for Describing Simple Network Management Protocol (SNMP) Management Frameworks", STD 62, RFC 3411, DOI 10.17487/RFC3411, December 2002, <a href="https://www.rfc-editor.org/info/rfc3411">https://www.rfc-editor.org/info/rfc3411</a>.
  - [RFC3416] Presuhn, R., Ed., "Version 2 of the Protocol Operations for the Simple Network Management Protocol (SNMP)", STD 62, RFC 3416, DOI 10.17487/RFC3416, December 2002, <a href="https://www.rfc-editor.org/info/rfc3416">https://www.rfc-editor.org/info/rfc3416</a>>.
  - [RFC3877] Chisholm, S. and D. Romascanu, "Alarm Management Information Base (MIB)", RFC 3877, DOI 10.17487/RFC3877, September 2004, <a href="https://www.rfc-editor.org/info/rfc3877">https://www.rfc-editor.org/info/rfc3877</a>.

- [RFC3954] Claise, B., Ed., "Cisco Systems NetFlow Services Export Version 9", RFC 3954, DOI 10.17487/RFC3954, October 2004, <a href="https://www.rfc-editor.org/info/rfc3954">https://www.rfc-editor.org/info/rfc3954</a>>.
- [RFC4656] Shalunov, S., Teitelbaum, B., Karp, A., Boote, J., and M. Zekauskas, "A One-way Active Measurement Protocol (OWAMP)", RFC 4656, DOI 10.17487/RFC4656, September 2006, <a href="https://www.rfc-editor.org/info/rfc4656">https://www.rfc-editor.org/info/rfc4656</a>>.
- [RFC5085] Nadeau, T., Ed. and C. Pignataro, Ed., "Pseudowire Virtual Circuit Connectivity Verification (VCCV): A Control Channel for Pseudowires", RFC 5085, DOI 10.17487/RFC5085, December 2007, <a href="https://www.rfc-editor.org/info/rfc5085">https://www.rfc-editor.org/info/rfc5085</a>>.
- [RFC5357] Hedayat, K., Krzanowski, R., Morton, A., Yum, K., and J. Babiarz, "A Two-Way Active Measurement Protocol (TWAMP)", RFC 5357, DOI 10.17487/RFC5357, October 2008, <a href="https://www.rfc-editor.org/info/rfc5357">https://www.rfc-editor.org/info/rfc5357</a>>.
- [RFC5424] Gerhards, R., "The Syslog Protocol", RFC 5424, DOI 10.17487/RFC5424, March 2009, <a href="https://www.rfc-editor.org/info/rfc5424">https://www.rfc-editor.org/info/rfc5424</a>.
- [RFC6020] Bjorklund, M., Ed., "YANG A Data Modeling Language for the Network Configuration Protocol (NETCONF)", RFC 6020, DOI 10.17487/RFC6020, October 2010, <a href="https://www.rfc-editor.org/info/rfc6020">https://www.rfc-editor.org/info/rfc6020</a>.
- [RFC6241] Enns, R., Ed., Bjorklund, M., Ed., Schoenwaelder, J., Ed., and A. Bierman, Ed., "Network Configuration Protocol (NETCONF)", RFC 6241, DOI 10.17487/RFC6241, June 2011, <a href="https://www.rfc-editor.org/info/rfc6241">https://www.rfc-editor.org/info/rfc6241</a>.
- [RFC6812] Chiba, M., Clemm, A., Medley, S., Salowey, J., Thombare, S., and E. Yedavalli, "Cisco Service-Level Assurance Protocol", RFC 6812, DOI 10.17487/RFC6812, January 2013, <a href="https://www.rfc-editor.org/info/rfc6812">https://www.rfc-editor.org/info/rfc6812</a>>.
- [RFC7011] Claise, B., Ed., Trammell, B., Ed., and P. Aitken, "Specification of the IP Flow Information Export (IPFIX) Protocol for the Exchange of Flow Information", STD 77, RFC 7011, DOI 10.17487/RFC7011, September 2013, <a href="https://www.rfc-editor.org/info/rfc7011">https://www.rfc-editor.org/info/rfc7011</a>.
- [RFC7258] Farrell, S. and H. Tschofenig, "Pervasive Monitoring Is an Attack", BCP 188, RFC 7258, DOI 10.17487/RFC7258, May 2014, <a href="https://www.rfc-editor.org/info/rfc7258">https://www.rfc-editor.org/info/rfc7258</a>>.
- [RFC7276] Mizrahi, T., Sprecher, N., Bellagamba, E., and Y. Weingarten, "An Overview of Operations, Administration, and Maintenance (OAM) Tools", RFC 7276, DOI 10.17487/RFC7276, June 2014, <a href="https://www.rfc-editor.org/info/rfc7276">https://www.rfc-editor.org/info/rfc7276</a>.
- [RFC7540] Belshe, M., Peon, R., and M. Thomson, Ed., "Hypertext Transfer Protocol Version 2 (HTTP/2)", RFC 7540, DOI 10.17487/RFC7540, May 2015, <a href="https://www.rfc-editor.org/info/rfc7540">https://www.rfc-editor.org/info/rfc7540</a>.
- [RFC7575] Behringer, M., Pritikin, M., Bjarnason, S., Clemm, A., Carpenter, B., Jiang, S., and L. Ciavaglia, "Autonomic Networking: Definitions and Design Goals", RFC 7575, DOI 10.17487/RFC7575, June 2015, <a href="https://www.rfc-editor.org/info/rfc7575">https://www.rfc-editor.org/info/rfc7575</a>.

- [RFC7799] Morton, A., "Active and Passive Metrics and Methods (with Hybrid Types In-Between)", RFC 7799, DOI 10.17487/RFC7799, May 2016, <a href="https://www.rfc-editor.org/info/rfc7799">https://www.rfc-editor.org/info/rfc7799</a>.
- [RFC7854] Scudder, J., Ed., Fernando, R., and S. Stuart, "BGP Monitoring Protocol (BMP)", RFC 7854, DOI 10.17487/RFC7854, June 2016, <a href="https://www.rfc-editor.org/info/rfc7854">https://www.rfc-editor.org/info/rfc7854</a>>.
- [RFC7950] Bjorklund, M., Ed., "The YANG 1.1 Data Modeling Language", RFC 7950, DOI 10.17487/RFC7950, August 2016, <a href="https://www.rfc-editor.org/info/rfc7950">https://www.rfc-editor.org/info/rfc7950</a>>.
- [RFC8040] Bierman, A., Bjorklund, M., and K. Watsen, "RESTCONF Protocol", RFC 8040, DOI 10.17487/RFC8040, January 2017, <a href="https://www.rfc-editor.org/info/rfc8040">https://www.rfc-editor.org/info/rfc8040</a>.
- [RFC8084] Fairhurst, G., "Network Transport Circuit Breakers", BCP 208, RFC 8084, DOI 10.17487/RFC8084, March 2017, <a href="https://www.rfc-editor.org/info/rfc8084">https://www.rfc-editor.org/info/rfc8084</a>.
- [RFC8085] Eggert, L., Fairhurst, G., and G. Shepherd, "UDP Usage Guidelines", BCP 145, RFC 8085, DOI 10.17487/RFC8085, March 2017, <a href="https://www.rfc-editor.org/info/rfc8085">https://www.rfc-editor.org/info/rfc8085</a>>.
- [RFC8259] Bray, T., Ed., "The JavaScript Object Notation (JSON) Data Interchange Format", STD 90, RFC 8259, DOI 10.17487/RFC8259, December 2017, <a href="https://www.rfc-editor.org/info/rfc8259">https://www.rfc-editor.org/info/rfc8259</a>>.
- [RFC8321] Fioccola, G., Ed., Capello, A., Cociglio, M., Castaldelli, L., Chen, M., Zheng, L., Mirsky, G., and T. Mizrahi, "Alternate-Marking Method for Passive and Hybrid Performance Monitoring", RFC 8321, DOI 10.17487/RFC8321, January 2018, <a href="https://www.rfc-editor.org/info/rfc8321">https://www.rfc-editor.org/info/rfc8321</a>.
- [RFC8639] Voit, E., Clemm, A., Gonzalez Prieto, A., Nilsen-Nygaard, E., and A. Tripathy, "Subscription to YANG Notifications", RFC 8639, DOI 10.17487/RFC8639, September 2019, <a href="https://www.rfc-editor.org/info/rfc8639">https://www.rfc-editor.org/info/rfc8639</a>>.
- [RFC8641] Clemm, A. and E. Voit, "Subscription to YANG Notifications for Datastore Updates", RFC 8641, DOI 10.17487/RFC8641, September 2019, <a href="https://www.rfc-editor.org/info/rfc8641">https://www.rfc-editor.org/info/rfc8641</a>.
- [RFC8671] Evens, T., Bayraktar, S., Lucente, P., Mi, P., and S. Zhuang, "Support for Adj-RIB-Out in the BGP Monitoring Protocol (BMP)", RFC 8671, DOI 10.17487/RFC8671, November 2019, <a href="https://www.rfc-editor.org/info/rfc8671">https://www.rfc-editor.org/info/rfc8671</a>.
- [RFC8762] Mirsky, G., Jun, G., Nydell, H., and R. Foote, "Simple Two-Way Active Measurement Protocol", RFC 8762, DOI 10.17487/RFC8762, March 2020, <a href="https://www.rfc-editor.org/info/rfc8762">https://www.rfc-editor.org/info/rfc8762</a>.
- [RFC8889] Fioccola, G., Ed., Cociglio, M., Sapio, A., and R. Sisto, "Multipoint Alternate-Marking Method for Passive and Hybrid Performance Monitoring", RFC 8889, DOI 10.17487/RFC8889, August 2020, <a href="https://www.rfc-editor.org/info/rfc8889">https://www.rfc-editor.org/info/rfc8889</a>>.

- [RFC8924] Aldrin, S., Pignataro, C., Ed., Kumar, N., Ed., Krishnan, R., and A. Ghanwani, "Service Function Chaining (SFC) Operations, Administration, and Maintenance (OAM) Framework", RFC 8924, DOI 10.17487/RFC8924, October 2020, <a href="https://www.rfc-editor.org/info/rfc8924">https://www.rfc-editor.org/info/rfc8924</a>.
- [RFC9069] Evens, T., Bayraktar, S., Bhardwaj, M., and P. Lucente, "Support for Local RIB in the BGP Monitoring Protocol (BMP)", RFC 9069, DOI 10.17487/RFC9069, February 2022, <a href="https://www.rfc-editor.org/info/rfc9069">https://www.rfc-editor.org/info/rfc9069</a>>.
- [RFC9197] Brockners, F., Ed., Bhandari, S., Ed., and T. Mizrahi, Ed., "Data Fields for In Situ Operations, Administration, and Maintenance (IOAM)", RFC 9197, DOI 10.17487/ RFC9197, May 2022, <a href="https://www.rfc-editor.org/info/rfc9197">https://www.rfc-editor.org/info/rfc9197</a>.
- [W3C.REC-xml-20081126] Bray, T., Paoli, J., Sperberg-McQueen, M., Maler, E., and F. Yergeau, "Extensible Markup Language (XML) 1.0 (Fifth Edition)", World Wide Web Consortium Recommendation REC-xml-20081126, November 2008, <a href="https://www.w3.org/TR/2008/REC-xml-20081126">https://www.w3.org/TR/2008/REC-xml-20081126</a>>.
  - [y1731] ITU-T, "Operations, administration and maintenance (OAM) functions and mechanisms for Ethernet-based networks", ITU-T Recommendation G.8013/Y. 1731, August 2015, <a href="https://www.itu.int/rec/T-REC-Y.1731/en">https://www.itu.int/rec/T-REC-Y.1731/en</a>.

# Appendix A. A Survey on Existing Network Telemetry Techniques

In this non-normative appendix, we provide an overview of some existing techniques and standard proposals for each network telemetry module.

## A.1. Management Plane Telemetry

#### A.1.1. Push Extensions for NETCONF

NETCONF [RFC6241] is a popular network management protocol recommended by IETF. Its core strength is for managing configuration, but it can also be used for data collection. YANG-Push [RFC8639] [RFC8641] extends NETCONF and enables subscriber applications to request a continuous, customized stream of updates from a YANG datastore. Providing such visibility into changes made upon YANG configuration and operational objects enables new capabilities based on the remote mirroring of configuration and operational state. Moreover, a distributed data collection mechanism [NETCONF-DISTRIB-NOTIF] via a UDP-based publication channel [NETCONF-UDP-NOTIF] provides enhanced efficiency for the NETCONF-based telemetry.

#### A.1.2. gRPC Network Management Interface

gRPC Network Management Interface (gNMI) [gnmi] is a network management protocol based on the gRPC [grpc] Remote Procedure Call (RPC) framework. With a single gRPC service definition, both configuration and telemetry can be covered. gRPC is an open-source micro-service communication framework based on HTTP/2 [RFC7540]. It provides a number of capabilities that are well-suited for network telemetry, including:

- A full-duplex streaming transport model; when combined with a binary encoding mechanism, it provides good telemetry efficiency.
- A higher-level feature consistency across platforms that common HTTP/2 libraries typically do not provide. This characteristic is especially valuable for the fact that telemetry data collectors normally reside on a large variety of platforms.
- A built-in load-balancing and failover mechanism.

## A.2. Control Plane Telemetry

#### A.2.1. BGP Monitoring Protocol

BMP [RFC7854] is used to monitor BGP sessions and is intended to provide a convenient interface for obtaining route views.

BGP routing information is collected from the monitored device(s) to the BMP monitoring station by setting up the BMP TCP session. The BGP peers are monitored by the BMP Peer Up and Peer Down notifications. The BGP routes (including Adj\_RIB\_In [RFC7854], Adj\_RIB\_out [RFC8671], and local RIB [RFC9069]) are encapsulated in the BMP Route Monitoring Message and the BMP Route Mirroring Message, providing both an initial table dump and real-time route updates. In addition, BGP statistics are reported through the BMP Stats Report Message, which could be either timer triggered or event-driven. Future BMP extensions could further enrich BGP monitoring applications.

#### A.3. Data Plane Telemetry

## A.3.1. Alternate-Marking (AM) Technology

The Alternate-Marking method enables efficient measurements of packet loss, delay, and jitter both in IP and Overlay Networks, as presented in [RFC8321] and [RFC8889].

This technique can be applied to point-to-point and multipoint-to-multipoint flows. Alternate Marking creates batches of packets by alternating the value of 1 bit (or a label) of the packet header. These batches of packets are unambiguously recognized over the network, and the comparison of packet counters for each batch allows the packet loss calculation. The same idea can be applied to delay measurement by selecting ad hoc packets with a marking bit dedicated for delay measurements.

The Alternate-Marking method needs two counters each marking period for each flow under monitor. For instance, by considering n measurement points and m monitored flows, the order of magnitude of the packet counters for each time interval is n\*m\*2 (1 per color).

Since networks offer rich sets of network performance measurement data (e.g., packet counters), conventional approaches run into limitations. The bottleneck is the generation and export of the data and the amount of data that can be reasonably collected from the network. In addition, management tasks related to determining and configuring which data to generate lead to significant deployment challenges.

The Multipoint Alternate-Marking approach, described in [RFC8889], aims to resolve this issue and make the performance monitoring more flexible in case a detailed analysis is not needed.

An application orchestrates network performance measurement tasks across the network to allow for optimized monitoring. The application can choose how roughly or precisely to configure measurement points depending on the application's requirements.

Using Alternate Marking, it is possible to monitor a Multipoint Network without in-depth examination by using Network Clustering (subnetworks that are portions of the entire network that preserve the same property of the entire network, called clusters). So in the case where there is packet loss or the delay is too high, the specific filtering criteria could be applied to gather a more detailed analysis by using a different combination of clusters up to a per-flow measurement as described in the Alternate-Marking document [RFC8321].

In summary, an application can configure end-to-end network monitoring. If the network does not experience issues, this approximate monitoring is good enough and is very cheap in terms of network resources. However, in case of problems, the application becomes aware of the issues from this approximate monitoring and, in order to localize the portion of the network that has issues, configures the measurement points more extensively, allowing more detailed monitoring to be performed. After the detection and resolution of the problem, the initial approximate monitoring can be used again.

#### A.3.2. Dynamic Network Probe

A hardware-based Dynamic Network Probe (DNP) [OPSAWG-DNP4IQ] provides a programmable means to customize the data that an application collects from the data plane. A direct benefit of DNP is the reduction of the exported data. A full DNP solution covers several components including data source, data subscription, and data generation. The data subscription needs to define the derived data that can be composed and derived from raw data sources. The data generation takes advantage of the moderate in-network computing to produce the desired data.

While DNP can introduce unforeseeable flexibility to the data plane telemetry, it also faces some challenges. It requires a flexible data plane that can be dynamically reprogrammed at runtime. The programming Application Programming Interface (API) is yet to be defined.

#### A.3.3. IP Flow Information Export (IPFIX) Protocol

Traffic on a network can be seen as a set of flows passing through network elements. IPFIX [RFC7011] provides a means of transmitting traffic flow information for administrative or other purposes. A typical IPFIX-enabled system includes a pool of Metering Processes that collects data packets at one or more Observation Points, optionally filters them, and aggregates information about these packets. An Exporter then gathers each of the Observation Points together into an Observation Domain and sends this information via the IPFIX protocol to a Collector.

#### A.3.4. In Situ OAM

Classical passive and active monitoring and measurement techniques are either inaccurate or resource consuming. It is preferable to directly acquire data associated with a flow's packets when the packets pass through a network. IOAM [RFC9197], a data generation technique, embeds a new instruction header to user packets, and the instruction directs the network nodes to add the requested data to the packets. Thus, at the path's end, the packet's experience gained on the entire forwarding path can be collected. Such firsthand data is invaluable to many network OAM applications.

However, IOAM also faces some challenges. The issues on performance impact, security, scalability and overhead limits, encapsulation difficulties in some protocols, and cross-domain deployment need to be addressed.

#### A.3.5. Postcard-Based Telemetry

The postcard-based telemetry, as embodied in IOAM Direct Export (DEX) [IPPM-IOAM-DIRECT-EXPORT] and IOAM Marking [IPPM-POSTCARD-BASED-TELEMETRY], is a complementary technique to the passport-based IOAM [RFC9197]. PBT directly exports data at each node through an independent packet. At the cost of higher bandwidth overhead and the need for data correlation, PBT shows several unique advantages. It can also help to identify packet drop location in case a packet is dropped on its forwarding path.

#### A.3.6. Existing OAM for Specific Data Planes

Various data planes raise unique OAM requirements. IETF has published OAM technique and framework documents (e.g., [RFC8924] and [RFC5085]) targeting different data planes such as Multiprotocol Label Switching (MPLS), L2 Virtual Private Network (VPN), Network Virtualization over Layer 3 (NVO3), Virtual Extensible LAN (VXLAN), Bit Index Explicit Replication (BIER), Service Function Chaining (SFC), Segment Routing (SR), and Deterministic Networking (DETNET). The aforementioned data plane telemetry techniques can be used to enhance the OAM capability on such data planes.

# A.4. External Data and Event Telemetry

#### A.4.1. Sources of External Events

To ensure that the information provided by external event detectors and used by the network management solutions is meaningful for management purposes, the network telemetry framework must ensure that such detectors (sources) are easily connected to the management

solutions (sinks). This requires the specification of a list of potential external data sources that could be of interest in network management and matching it to the connectors and/or interfaces required to connect them.

Categories of external event sources that may be of interest to network management include:

- Smart objects and sensors. With the consolidation of the Internet of Things (IoT), any network system will have many smart objects attached to its physical surroundings and logical operation environments. Most of these objects will be essentially based on sensors of many kinds (e.g., temperature, humidity, and presence), and the information they provide can be very useful for the management of the network, even when they are not specifically deployed for such purpose. Elements of this source type will usually provide a specific protocol for interaction, especially one of the protocols related to IoT, such as the Constrained Application Protocol (CoAP).
- Online news reporters. Several online news services have the ability to provide an enormous quantity of information about different events occurring in the world. Some of those events can have an impact on the network system managed by a specific framework; therefore, such information may be of interest to the management solution. For instance, diverse security reports, such as Common Vulnerabilities and Exposures (CVEs), can be issued by the corresponding authority and used by the management solution to update the managed system, if needed. Instead of a specific protocol and data format, the sources of this kind of information usually follow a relaxed but structured format. This format will be part of both the ontology and information model of the telemetry framework.
- Global event analyzers. The advance of big data analyzers provides a huge amount of information and, more interestingly, the identification of events detected by analyzing many data streams from different origins. In contrast with the other types of sources, which are focused on specific events, the detectors of this source type will detect generic events. For example, during a sports event, some unexpected movement makes it fascinating, and many people connect to sites that are reporting on the event. The underlying networks supporting the services that cover the event can be affected by such situation, so their management solutions should be aware of it. In contrast with the other source types, a new information model, format, and reporting protocol is required to integrate the detectors of this type with the management solution.

Additional detector types can be added to the system, but generally they will be the result of composing the properties offered by these main classes.

#### A.4.2. Connectors and Interfaces

For allowing external event detectors to be properly integrated with other management solutions, both elements must expose interfaces and protocols that are subject to their particular objective. Since external event detectors will be focused on providing their information to their main consumers, which generally will not be limited to the network management solutions, the framework must include the definition of the required connectors for ensuring the interconnection between detectors (sources) and their consumers within the management systems (sinks) are effective.

In some situations, the interconnection between external event detectors and the management system is via the management plane. For those situations, there will be a special connector that provides the typical interfaces found in most other elements connected to the management plane. For instance, the interfaces could accomplish this with a specific data model (YANG) and specific telemetry protocol, such as NETCONF, YANG-Push, or gRPC.

#### Acknowledgments

We would like to thank Rob Wilton, Greg Mirsky, Randy Presuhn, Joe Clarke, Victor Liu, James Guichard, Uri Blumenthal, Giuseppe Fioccola, Yunan Gu, Parviz Yegani, Young Lee, Qin Wu, Gyan Mishra, Ben Schwartz, Alexey Melnikov, Michael Scharf, Dhruv Dhody, Martin Duke, Roman Danyliw, Warren Kumari, Sheng Jiang, Lars Eggert, Éric Vyncke, Jean-Michel Combes, Erik Kline, Benjamin Kaduk, and many others who have provided helpful comments and suggestions to improve this document.

#### **Contributors**

The other contributors of this document are Tianran Zhou, Zhenbin Li, Zhenqiang Li, Daniel King, Adrian Farrel, and Alexander Clemm.

# **Authors' Addresses**

#### **Haoyu Song**

Futurewei

United States of America

Email: haoyu.song@futurewei.com

#### Fengwei Qin

China Mobile

China

Email: qinfengwei@chinamobile.com

#### Pedro Martinez-Julia

NICT Japan

Email: pedro@nict.go.jp

#### Laurent Ciavaglia

Rakuten Mobile

France

Email: laurent.ciavaglia@rakuten.com

#### **Aijun Wang**

China Telecom

China

Email: wangaj3@chinatelecom.cn